I've had enough of these little wimpy haulers.

Here's the rig for me:



52 foot coach. 40 foot trailer.

Class 8 (semi-tractor) chassis rated for 52,000 lbs.

Brakes designed to stop 120,000 lb loads.

Warranty: 500,000 miles engine, 750,000 transmission & differentials, 200,000 chassis.


Can tow up to 40,000 lbs.

Engines up to 600 lbs. and 2,000 ft. lbs. of torque.

Think it's too big to handle for parallel parking in front of Starbucks? New for 2006 - **Lateral Drive** (rear of coach picks up & can move sideways for parking).

But wait, there's more.

We have been working hard for over a year now designing and developing the new Ultra Coach line here at Powerhouse. This line offers a wide body with 3 hydraulic slide out rooms, R-10 wall & R-25 floor & ceiling insulation (one of the highest in the industry).



This new triple slide is HUGE with an UNMATCHED 378 square feet of top quality Luxury & Convenience at an UNBEATABLE PRICE



This coach shows our upgraded two species hardwood door package done in Oak and Black Walnut we also offer Hickory, Cherry Stained Hickory, Alder , Knotty Alder Liptous and always adding more



This really isn't an RV its a luxury apartment on wheels



50 inch LCD Big screen TV with surround sound and live tracking satellite



12 cubic foot fridge, convection microwave, full oven and a dishwasher



Note the central controls, tank heaters and central vacuum hookup




Our living room slide is huge at 16 feet long and 3 feet deep ($48 \ sq. \ ft$) YES that is a power recliner you may have to fight over it



Real 3/4 Oak and Black Walnut hardwood show floor




King size bed with lots of storage underneath it



The full rear closet provides tons on hanging and storage space



Lots of drawer space and a built in cloths hamper



27 inch flat screen Tv with DVD and VCR built in



Spacious and tall shower with engraved glass and sky light



Corian counter tops throughout the coach very nice & easy to keep clean



Large porcelain toilet in its own private room with a REAL SOLID HARDWOOD DODO



Outside vented washer dryer combo unit and additional closet space



Very open and roomy bedroom bathroom area with a solid hardwood pocket door for privacy from main room



Power jack knife sofa can be separated off for a private front bedroom



Auto shift transmission, cruse, tilt & telescoping wheel , rear camera, live tracking computer mapping system air ride seats and more You will be amazed when you have covered a 1000 miles in a day

We have been working hard for over a year now designing and developing the new Ultra Coach line here at Powerhouse . This line offers a wide body with 3 hydraulic slide out rooms , R-10 wall & R-25 floor & ceiling insulation (one of the highest in the industry).



This new triple slide is HUGE with an UNMATCHED 378 square feet of top quality Luxury & Convenience at an UNBEATABLE PRICE



Our living room slide is huge at 16 feet long and 3 feet deep ($48 \ sq \ ft$)



Outside under the awnings enjoy a refrigerator roll out 27 inch Tv with DVD / VCR and a roll out barbecue grill even a propane camp fire



Only from Powerhouse a hydraulics car lift so you can tow almost any vehicle without setting it up special for towing (how much does it cost you every time you trade tow vehicles and tow bars)



Now you see it now you don't at the push of a button this very versatile lift can be setup as a rear deck for motorcycles or what ever you need to haul or carry rated extended at (3500 lb. lift & 7800 lb. towing)



You just don't find these kind of custom features any where else



ONLY from Powerhouse Yes that is a full size 3/4 ton pickup



We use lots of custom special effect pearl base coat clear coat paints



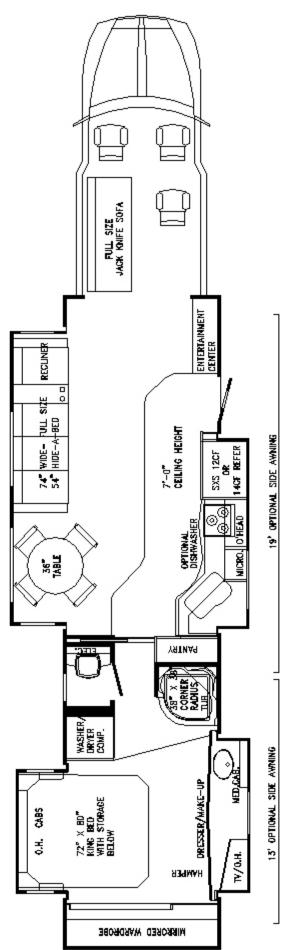
What do you want guarding your life a pane of glass in a bus or diesel pusher or 5 feet of 12 inch frame rail and a HUGE engine up front



(Unlike other truck conversions) a Powerhouse Coach is very stream lined and aerodynamic we make truck chassis coaches that look the way they should (not like a Snap On tool truck with a bed over the roof)



With the Powerhouse vehicle towing unit you can take what ever you need for a tow vehicle (AND YOU CAN BACK UP WITH A CAR IN $\,$ TOW)



2006 - 52' 4 SLIDE-OUT 770

More examples:



And our winner is:



102 feet long, 60,000 lbs Gross pulling a 6% grade @60mph

So, of course, the big question, How Much? One of these babies can be yours for as little as \$228-\$500,000.

Operators are standing by.

 $\underline{http://www.powerhousecoach.com/index.html}$